BT-TVPANEL TW

DESCRIPTION

Professional soft-light with tunable white and possible battery power for TV studio and (dry) outdoor applications

FEATURES

- Professional soft-light for TV-studio and outdoor applications (only under dry conditions).
- Compact but powerful output: 640 CW / WW LEDs with 260W total power.
- Tunable white 3000K \rightarrow 5600K with precise CCT-presets.
- Excellent photometric specifications: Ra> 98, TLCI > 99, ...
- Intelligently designed Aluminum finish for multifunctional use:
 - PHOTO & TV-STUDIO: "click-on" external 110V 240V Power supply with V-LOCK
 - **TV, FILM, REPORTER, ...** : By using 1 or 2 optional standard V-LOCK batteries (14.8V and 26V compatible)
- Easily exchangeable frost filters + possibility to add extra (color) filter sheets.
- Different optional accessories: 8 leaf barndoor, manual yoke, intensifier, softbox, , ...
- Beam angle 115°
- Excellent dimmer electronics with 4 dimmer curves, dimmer speed control.
- Flicker free dimming down to 0% with refresh rates between 900Hz and 25kHz.
- Four dimmer curves: linear, square, inverse square, S-curve.
- Easy stand-alone use: 3 rotary knobs for dimming, CCT-presets & seamless CCT-adjustment.
- Full DMX control with different modes and control channel.
- Wireless DMX (optional WTR dongle) or cabled XLR 3pin / 5pin in/outputs.
- RDM-functionality for remote setting and monitoring.
- Very low-noise temperature-controlled fan cooling.
- Lock function to avoid unwanted altering of the settings.
- Default Factory Reset + user settings can be saved/loaded.
- 2x 16character OLED display with touch buttons for easy setup.
- Optional manual studio yoke is available.
- High lumen output: 19'000 lm
- PowerCON TRUE1 compatible in/outputs for easy daisy chaining.





www.briteq-lighting.com | https://www.facebook.com/Briteq

Beglec NV has the right to change products and specifications with and without notice. Major as well as minor changes can be involved. This leaflet can contain errors, therefore we advice to consult your local dealer to ensure that actual features and specifications match your requirements. Copyright © 2022 by BEGLEC NV. All rights reserved.

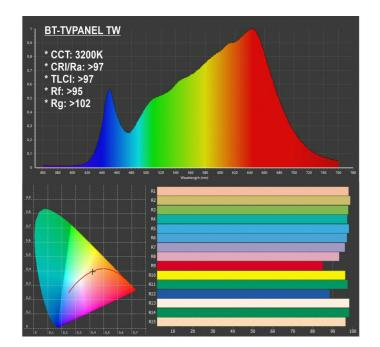
TECHNICAL SPECIFICATIONS

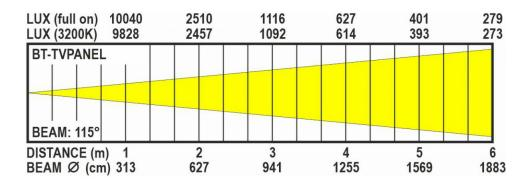
General : Dimensions (cm) General : Weight (kg) **General : Powerinput General : Works on battery General : Energy Label General : Power consumption W General : Color General : Display General : Fixation General : IP rating Control : Modes Control : Protocol Control : programmable Control : upgradable software Control : minimum DMX channels Control : maximum DMX channels** Light : lamp socket Light : Lux Light : lamp Light : min. color temperature (K) Light : max. color temperature (K) Light : CRI Light : colors Light : mix colors Light : functions Light : min. beam angle (°) Light : max. beam angle (°) Light : max. refresh rate (kHz)

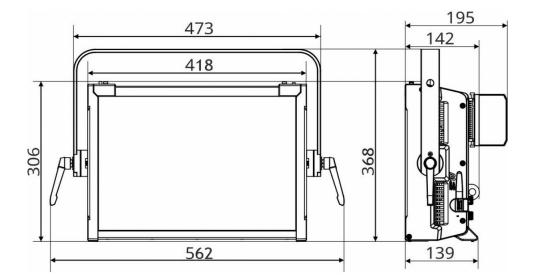
Connections : input

Connections : output

Brand EANCode 56.2 x 36.8 x 19.5 9.7 AC 100 - 240V, 50/60Hz, Battery yes No 290 black OLED optional omega bracket indoor standalone fixed, manual, DMX DMX, Wireless DMX, RDM No Yes N/A 7 none 401 @5m (beam 115°) LED 3000 5600 98 White, Cold white, Warm white Yes manual frost 115 115 25 3 pin XLR, 5 pin XLR, wireless DMX optional, usb, rdm, PowerCon® TRUE1 or compatible 3 pin XLR, 5 pin XLR, rdm, PowerCon® TRUE1 or compatible BRITEQ 5420025660327









www.briteq-lighting.com | https://www.facebook.com/Briteq

Beglec NV has the right to change products and specifications with and without notice. Major as well as minor changes can be involved. This leaflet can contain errors, therefore we advice to consult your local dealer to ensure that actual features and specifications match your requirements. Copyright © 2022 by BEGLEC NV. All rights reserved.